ystadegau ar gyfer cymru statistics for wales

Restricted – Commercial

Additional land details:

#### Please return to:

Freepost RTLG-KURC-ELKJ The Survey Manager Agricultural Statistics Welsh Government Cathays Park, Cardiff CF10 3NQ

**Tel No.** 0845 010 2233 (Cymraeg) 0845 010 2244 (English)



Llywodraeth Cymru Welsh Government

www.gov.wales

#### Holding Number:

## Recorded holding area (ha):

If there are any amendments or corrections to your name and/or address, you will need to contact your local area office and we will be automatically informed of any changes. Contact details are within the Notes for Guidance.

If you have already contacted the local office of a change of details and the changes are not shown here,

D1

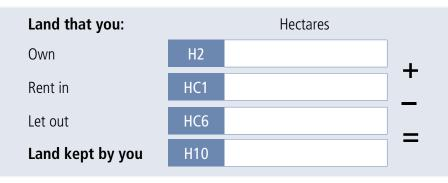
please tick this box and we will investigate.

## Agricultural & Horticultural Survey 1st June 2015

Welsh language forms are available Mae yna ffurflen Gymraeg ar gael hefyd. Os hoffech gopi, cysylltwch a'r adran ar y rhif uchod, neu ticwch yma

## Section 1A. Area of holding -

#### please account for any land owned by you or which you rent in or let out



If there is land shown in the bottom box (H10) then please turn to Page 2 and start to complete the relevant sections of the form. If the figure in the bottom box (H10) is zero then please tick the reason why below:

All land sold (please give details)	HS1 1	Name & address of new owner (if known)
All land let out	HL1 1	
Other (please specify)	HO1 1	

If you keep any livestock (those animals and birds on pages 5, 6 and 7 of the form), they must be included in the relevant sections of the form. Otherwise please sign the declaration on the back page and return the form.

## **Conversion tables**

#### The following tables provide approximate equivalents for use in completing your return

		Acres	to He	ctares				Square fee	t to sc	uare	metres	
Acres	1/4	1/2	3/4	1	10	100	1000	Square feet	10	50	100	1000
Hectares	0.1	0.2	0.3	0.4	4	40.5	404.7	Square metres	1	5	9	93

## Section 1B. Arable crops at 1st June 2015

Potatoes intended for harvesting **after** 31 July

Cereals for combining		Hectares	
Wheat	A1		
Winter barley	A2		
Spring barley	A3		
Oats	A4		
Other cereals for combining	AC4		
Potatoes (including seed potatoes)			
Potatoes already harvested or intended for harvesting <b>by</b> 31 July	A10		

#### Crops for stockfeeding (Exclude grass exclusively for hay and/or silage)

Include: forage vegetables (eg swede, turnips) wholecrop cereal, brassicas, and undersown crops	AC2		
--	-----	--	--

#### Other crops

Field beans & peas for harvesting dry

Maize

Oilseed rape (winter & spring)

Cover crops (inc Wild Bird Cover)

#### Other crops not mentioned above

(Excluding grass exclusively for hay and/or silage)

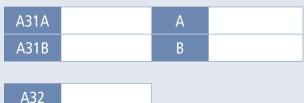
#### Bare fallow

## Total of arable crops and bare fallow A99

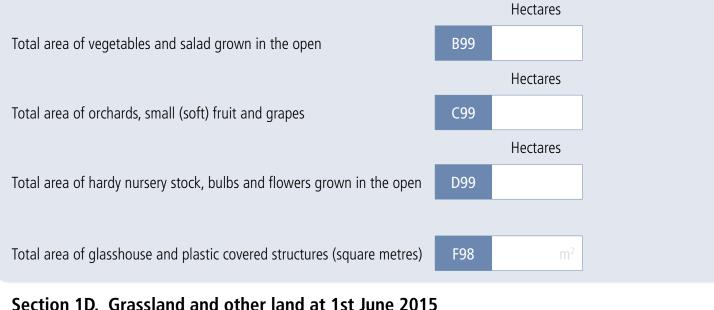
AC3	
A23	
AC5	
A29	

A11

#### Name of crop



## Section 1C. Horticultural activity at 1st June 2015



## Section 1D. Grassland and other land at 1st June 2015

		Hectares	
Grass sown within the last 5 years	G1		
Grassland 5 years old or older	G2		
Rough grazing where you have sole rights	G5		
			Type of grassland
Other types of land used for grazing (please specify) NB do not include common land	GC4		
Woodland (grazed and ungrazed)	G14		
If you have woodland, please complete the additional questions about the	nis land in	Section 1CX on p	age 7
Other land not covered above	G17		
Total of G1 to G17	G99		
Livestock kept on common land			
Do you graze any of your animals on common land?	GC3	Yes 1	No 2

## Section 2. People employed on the holding on 1st June 2015

## Remember to count **yourself** and each person **once only**

Please place  $\ensuremath{\textbf{numbers}}$  in these boxes  $\ensuremath{\textbf{not}}$  ticks or crosses.

Note: Full time refers to a person who, on average, works on the holding for 39 hours or more per week

					Number of people
Section I		Male	Full Time	Q5A	
Principal farmers (holders),	All principal farmers	ware	Part Time	Q6A	
spouse and business partners	(holders)	Famala	Full Time	Q7A	
		Female	Part Time	Q8A	
		Male	Full Time	Q5B	
	Spouses of all principal	ware	Part Time	Q6B	
	farmers (who work on the holding)	Famala	Full Time	Q7B	
	, , , , , , , , , , , , , , , , , , ,	Female	Part Time	Q8B	
	Other husiness partners	Mala	Full Time	Q9A	
	Other business partners, directors and their	Male	Part Time	Q10A	
	spouses (who work on	Famala	Full Time	Q11A	
	the holding)	Female	Part Time	Q12A	
Section II		N.A.a. La	Full Time	Q17	
Salaried Managers	Salaried managers	Male	Part Time	Q18	
		Female	Full Time	Q19	
			Part Time	Q20	
Section III			Full Time	Q30A	
Paid and Unpaid workers		Male	Part Time	Q31A	
	Deiduusduus		Casual	Q32A	
	Paid workers	Female	Full Time	Q33A	
			Part Time	Q34A	
			Casual	Q35A	
			Full Time	Q37A	
		Male	Part Time	Q38A	
			Casual	Q39A	
	Unpaid workers		Full Time	Q40A	
		Female	Part Time	Q41A	
			Casual	Q42A	
Total labour	Total of Sec	tions I + II +	III	Q98	

## Section 3A. Sheep, rams and lambs on the holding at 1st June 2015

If you are completing a return for more than one holding, **never** include an animal on more than one return and **never** include an animal in more than one category.

If you do not know exact numbers, informed estimates are acceptable.

We only need to know about sheep that **you** own ie. **not** other people's sheep on tack on your land.



#### Note ewe lambs under 1 year should be included in question M17 below

Rams for service (1 year and over)	M9		
------------------------------------	----	--	--

#### Other sheep and lambs – not already entered above

Other sheep (1 year and over) – female	M13	
Other sheep (1 year and over) – male	M14	
Lambs (including ewe lambs) under 1 year	M17	

Total sheep and lambs M
-------------------------

**Scanning of your flock** – this information may be used for future surveys – please cross one box only



### Section 3B. Cattle

Dairy and beef cattle information is now being collected from other administrative sources eg. Cattle Tracing System (CTS), therefore there is no need for you to enter any beef or dairy cattle numbers on this survey form.

However, following feedback on our forms, it has been requested that we include a box for our customers with cattle of their own, therefore:

Do you keep any cattle?	КС	C99 \	Yes	No 2

## Section 3C. Pigs on the holding at 1st June 2015

		Number	
Breeding pigs	L60		
All other pigs and piglets	L70		
Are pig numbers currently reduced to zero, but you intend to restock?	L90 Ye	2S1	No
Section 3D. Poultry on the holding at 1st June 2015			
If you normally keep poultry but your sheds were empty on 1st June 2015 then ple	ease tick this b	N1	1
Hens and pullets kept for producing eggs for eating	1	Number	
Growing pullets up to point of lay	N2		
Birds in laying flock	N3		
Fowls for breeding			
Layer breeders	N5		
Broiler breeders	N6		
Cocks and cockerels	N7		
Broilers – (table chicken)	N10		
<b>Turkeys</b> – Total number	N15		
All other poultry	NC6		
Total poultry	N98		

## Section 3E. Other livestock on the holding at 1st June 2015

Horses	Number				
Horses and ponies owned by the occupier or the occupier's family	P1				
Horses or ponies not owned by the occupier or occupier's family	P2				
Goats					
Breeding females – dairy	P5				
Breeding females – not dairy	P6				
Other goats and kids	P7				
Deer					
All farmed deer (not park or pet)	P10				
Camelids					
Alpacas	P21				
Llama	P22				
Other camelids	P23				

# **Section 1CX. Woodland Questions.** Only complete these questions if you have entered a figure for woodland in question G14 on page 3. Otherwise go to the next section of the form.

Is any of the woodland managed?	WX1	Yes 1	No 2
Have you received a capital grant or annual payment for woodlands?	WX2	Yes 1	No 2
Is the woodland managed for:			
Shelter	WX3	Yes 1	No2
Timber/firewood used on farm	WX4	Yes 1	No 2
Timber/firewood sold	WX5	Yes 1	No 2
Timber/firewood given away	WX6	Yes	No 2
Biodiversity	WX7	Yes 1	No 2
Water control/flood management	WX8	Yes 1	No 2
Non-timber products	WX9	Yes1	No 2
Other, eg. game, recreation	WX10	Yes 1	No 2

## Helping us to help you – please ignore if this section is not relevant

By providing your CRN, you may save us having to contact you with any queries about your form if you are happy to do so, please enter your CRN in the grid below, complete with zeroes. If you are unfamiliar with what a CRN is, please see the enclosed letter in reference to contacting your local Department for Rural Affairs Office for more information.



V1

minutes

X99

#### Any other comments

Please use this space to provide any information you feel may be of interest to us. For example, if there are any major changes in farming activity since last year, a simple explanation here may avoid the need for us to trouble you further.

#### Declaration

(Before signing this declaration, please check that you have completed all relevant sections)

I declare that I am authorised to sign this Declaration either as an individual holder, an agent, or as a member of this business partnership as per Section 3 of the Agricultural Statistics Act 1979.

Signature						me ease p	rint)	t)									
Status eg. owner, partner, tenant																	
Telephone No. (incl. national dialling code) e-mail address if applicable	T																
E																	

We know you will only continue returning forms if you are confident that we respect the confidential nature of the data you supply. Details of your return are not disclosed outside this division of the Welsh Government except in accordance with the provisions of Section 3(2) of the Agricultural Statistics Act 1979 and the Data Protection Act 1998.

Could you please indicate the approximate length of time taken to complete this form.

Thank you